

REMAX.CA

Here's the breakdown of what happened on remax.ca in July:

189,838 total listings on remax.ca

RE/MAX is the number one most visited branded real estate website in Canada!

956,990 Total visits to remax.ca
4,233,710 Pageviews

375,683 Total visits to mobile remax.ca
1,429,332 Pageviews

More listings attract more consumers and generate more property inquiries on remax.ca. For the month of July there were **2,137** requests to contact an agent, **2,013** requests for more information about a property and **1,634** requests to schedule a showing.

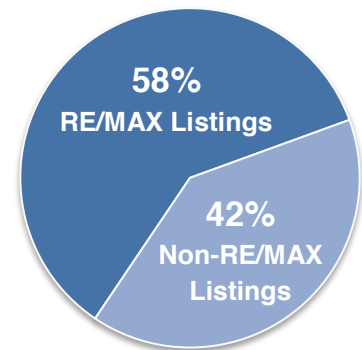
Top 5 Property Types Searched on remax.ca

1. House
2. Condo
3. Townhouse
4. Other
5. Land

Top 5 Ontario Cities Searched on remax.ca

1. Toronto, ON
2. Mississauga, ON
3. Brampton, ON
4. Cambridge, ON
5. Guelph, ON

Listing Composition



RE/MAX GLOBAL

RE/MAX listings automatically appear on global.remax.com, which means your listing can be found in:

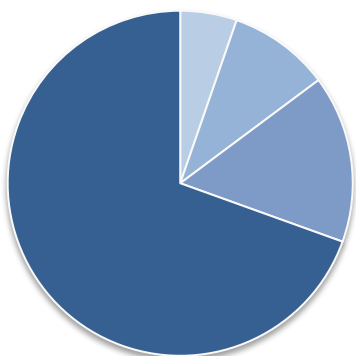
36 languages and 134 countries around the globe

814,361 total listings on global.remax.com

536,639 Unique Visitors | 1,949,421 Listing Views

There are **6,112 RE/MAX Offices** on global.remax.com and in the month of June **3,491 RE/MAX Agents** have been contacted about a specific property from global.remax.com.

SOCIAL MEDIA




65.8%
3,433 Mentions
RE/MAX

14.6%
760 Mentions
Century 21

10.9%
568 Mentions
Royal Le Page

8.8%
458 Mentions
Realtor.ca

 A mention tracks the number of times a word, or in this case a company, is mentioned on social media.