

## REMAX.CA

Here's the breakdown of what happened on remax.ca in January:

**157,892 total listings on remax.ca**

RE/MAX is the number one most visited branded real estate website in Canada!

**973,471** Total visits to remax.ca  
**5,216,206** Pageviews

**456,719** Total visits to mobile remax.ca  
**1,714,869** Pageviews

More listings attract more consumers and generate more property inquiries on remax.ca. For the month of January there were **2,190** requests to contact an agent, **2,204** requests for more information about a property and **1,443** requests to schedule a showing.

### Top 5 Property Types

Searched on remax.ca

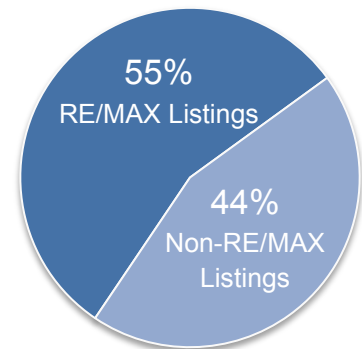
1. House
2. Condo
3. Townhouse
4. Other
5. Land

### Top 5 Ontario Cities

Searched on remax.ca

1. Toronto, ON
2. Mississauga, ON
3. Brampton, ON
4. Greater Sudbury, ON
5. Hamilton, ON

### Listing Composition



## RE/MAX GLOBAL

RE/MAX listings automatically appear on global.remax.com, which means your listing can be found in:

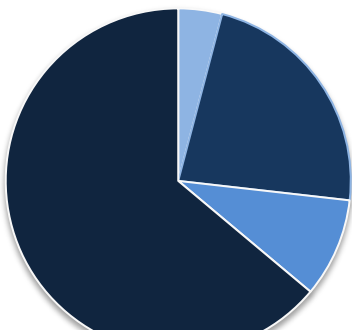
**38 languages and 134 countries around the globe**

**709,621 total listings on global.remax.com**

**464,525 Unique Visitors | 2,275,472 Listing Views**

There are **6,049 RE/MAX Offices** on global.remax.com and in the month of January.

## SOCIAL MEDIA




**63.9%**  
1,096 Mentions  
RE/MAX

**22.7%**  
389 Mentions  
Royal Le Page

**9.3%**  
160 Mentions  
Century 21

**4.1%**  
70 Mentions  
Keller Williams

 A mention tracks the number of times a word, or in this case a company, is mentioned on social media.